

REF COF-19CGHU REF COF-19CGHU1 REF COF-19CGHU2 REF COF-19CGHU4

Rapid Response[™]

Influenza AB + COVID-19 Antigen Detection Test

At Home Test

Quick Reference Instructions (QRI)

For Over The Counter Use For *in vitro* Diagnostic Use Only.

Carefully read the instructions before performing the test. Failure to follow the instructions may result in inaccurate test results.

An anterior nasal swab sample can be self-collected by an individual aged 14 years or older. Children aged 2-13 years should be tested by an adult.

Do not use for testing children younger than 2 years of age.

Intended Use

The Rapid Response[™] Influenza AB + COVID-19 Antigen Detection Test is a lateral flow immunochromatographic assay intended for the qualitative detection and differentiation of influenza A, and influenza B nucleoprotein antigens and SARS-CoV-2 nucleocapsid antigen directly in anterior nasal swab samples from individuals with signs and symptoms of respiratory tract infection. Symptoms of respiratory infections due to SARS-CoV-2 and influenza can be similar. This test is for non-prescription home use by individuals aged 14 years or older testing themselves, or adults testing individuals aged 2 years or older.

All negative results are presumptive and should be confirmed with an FDA-cleared molecular assay when determined to be appropriate by a healthcare provider. Negative results do not rule out infection with influenza, SARS-CoV-2, or other pathogens. Individuals who test negative and experience continued or worsening respiratory symptoms, such as fever, cough and/or shortness of breath, should therefore seek follow-up care from their healthcare provider.

Positive results do not rule out co-infection with other respiratory pathogens and therefore do not substitute for a visit to a healthcare provider or appropriate follow-up.

Frequently Asked Questions

What does an invalid test result mean?

If the control line (C) is not visible on both test strips, the test is invalid, even if any test line is visible. An invalid test result means that the test is unable to determine if you are infected with influenza or SARS-CoV-2 (COVID) or not. The test needs to be repeated with a new kit and sample.

What does a negative result mean?

A negative test result means that COVID-19, Flu A, and/or Flu B viruses were not detected in the sample. A negative result is presumptive because despite a negative result you may still have COVID-19, Flu A, and/or Flu B infection. This is because the amount of virus in your sample may be too low for the test to detect it, which is called a 'false negative result'. False negative results can occur if you read your test result before the 15 minutes have passed or when your sample has only a low amount of virus in it. Low amount of virus can occur if you take your sample at a time when your symptoms just started appearing, or when you already started to feel better at the end of your infection. There is a higher chance of false negative results with antigen tests compared to laboratorybased molecular tests. If you tested negative and continue to experience COVID-19, Flu A, and/or Flu B-like symptoms, you should therefore seek follow-up care with your healthcare provider who will determine the best course of action. Your healthcare provider can also determine if confirmation of your test result with a molecular assay is necessary.

What does a positive result mean?

A positive test result means that any one, or multiple, of the viruses detected by this test were also detected in your sample. It is very likely that you have the respective COVID-19 or influenza infection(s) and are contagious. You should self-isolate following local guidelines. Please contact your physician or healthcare provider to discuss your tests results and follow-up care. In rare instances, individuals may also have co-infections with other bacteria or viruses that this test is not designed to detect. This means that the virus detected by this test may not be the definitive or the only cause of your disease. There is a very small chance that this test or influenza infection can give you a positive result that is incorrect (a false positive).

What if I am uncertain how to interpret my results?

If uncertain how to proceed, contact Technical Assistance at support@btnx.com or call +1-888-339-9964 (MON-FRI 9AM – 5PM EST).

Do I have to report my results? (Optional)

Report your test result(s) at MakeMyTestCount.org – this voluntary and anonymous reporting helps public health teams understand COVID-19 spread in your area and across the country and informs public health decisions. Securely report your Rapid Response[™] Influenza AB + COVID-19 Antigen Detection Test result to public health teams by visiting:

https://makemytestcount.org/rapidresponse



What is the difference between an antigen and molecular test?

There are different kinds of tests for the viruses that cause COVID-19 and the flu. Molecular tests detect genetic material from the virus. Antigen tests, such as the Rapid Response[™] Influenza AB + COVID-19 Antigen Detection Test, detect proteins from the virus. Due to the lower sensitivity of antigen tests, there is a higher chance this test may give you a false negative result **How accurate is this test?**

The Rapid Response™ Influenza AB + COVID-19 Antigen Detection

Test was compared to an FDA-authorized known high sensitivity SARS-CoV-2 PCR test and an FDA-cleared known high sensitivity Influenza A and B PCR test. For more information on the performance of the test and how the performance may apply to you, please refer to the performance data in the Healthcare Provider Instructions for Use (IFU), available at [www.btnx.com/Product/FLUAB-COVID-Antigen-Detection-Test]

Warnings, Precautions, and Safety Information

- Do not use the test if you have had symptoms for more than 5 days or no symptoms at all.
- Do not use the test kit after its expiration date.
- Do not use the test if the pouch is damaged or open.
- Do not reuse the test cassette, processing solution, or swab.
- Do not open the test contents until ready for use. If the test cassette
- is open for an hour or longer, invalid test results may occur.
 - When collecting a sample, only use the swab provided in the kit.
 Tosting should be performed in an area with read lighting.
 - Testing should be performed in an area with good lighting.
 - Keep the testing kit and kit components away from children and pets before and after use. Avoid contact with your skin, eyes, nose, or mouth. Do not ingest any kit components. The reagent solution contains harmful chemicals (see table below). If the solution contacts your skin, eyes, nose, or mouth, flush with large amounts of water. If irritation persists, seek medical advice: https://www.poisonhelp.org or 1-800-222-1222.

| Hazard Category (mixture) | Hazard Class | GHS Hazard Statement for mixture | Hazardous Ingredients (%)* |
|---------------------------------|-----------------|--|--|
| 2 | Skin irritation | Causes skin irritation (H315) | Tris (2.4%) 1, 2-Benzisothiazolin-3-One (0.04%) |
| 2 | Eye irritation | Causes eye irritation (H320) | 1, 2-Benzisothiazolin-3-One (0.04%) Tris (2.4%) Ethylenediamine ethoxylated propoxylated polymer (S9) (0.75%) |

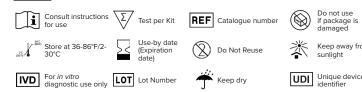
Limitations

- 1. The clinical performance of this test was established based on the evaluation of a limited number of clinical specimens collected between February 2024 through April 2024. The clinical performance has not been established for all circulating variants but is anticipated to be reflective of the prevalent variants in circulation at the time and location of the clinical evaluation. There is a risk of false negative results due to the presence of novel, emerging respiratory virus variants. Test accuracy may change as new virus variants of COVID-19 and influenza emerge.
- 2. A negative test result may occur if the level of antigen in the sample is below the detection limit of the test or if the sample is collected, handled or transported improperly.
- 3. There is a higher chance of false negative results with antigen tests than with laboratory-based molecular tests due to the sensitivity of the test technology. This means that there is a higher chance this test will give a false negative result in an individual with COVID-19 as compared to a molecular test, especially in samples with low viral load.
- 4. False positive test results are more likely when the prevalence of SARS-CoV-2, Flu A/B is low in the community.
- 5. Positive results do not rule out co-infection with other respiratory pathogens.
- 6. Persons with risk factors for severe disease from respiratory pathogens (e.g., young children, elderly individuals, chronic lung disease, heart disease, compromised immune system, diabetes and other conditions) should contact a healthcare provider; users should also contact a healthcare provider if symptoms persist or worsen.
- This test is read visually and has not been validated for use by those with impaired vision or color-impaired vision.
- 8. Incorrect test results may occur if a specimen is incorrectly collected or handled.
- 9. This device is a qualitative test and cannot provide information on the amount of virus present in the specimen.
- **10.** This test detects both viable (live) and non-viable influenza A, influenza B, and SARS-CoV-2. Test performance depends on the amount of virus (antigens) in the sample and may or may not correlate with viral culture results performed on the sample.
- 11. Exposure to hand sanitizer may cause false negative results with this test.
- **12.** Individuals who recently received nasally administered influenza A or influenza B vaccine may have false positive influenza test results after vaccination.
- 13. This test does not distinguish between SARS-CoV and SARS-CoV-2

Storage and Stability


- Store the test kit between 36-86 °F (2-30 °C) in a place out of direct sunlight.
- The unsealed cassette is valid for 1 hour. It is recommended to use the test kit immediately after opening. The expiration date is on the package.

Glossary of Symbols



Manufactured for: BTNX, Inc. 722 Rosebank Road, Pickering, ON L1W 4B2, Canada Technical Support: 1-888-339-9964 Mon.-Fri. 9:00AM-5:30PM EST Email: support@btnx.com





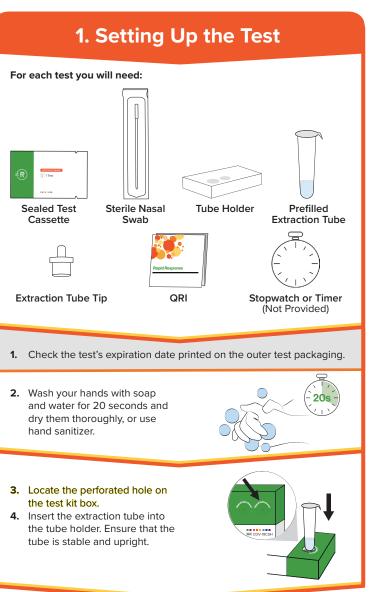


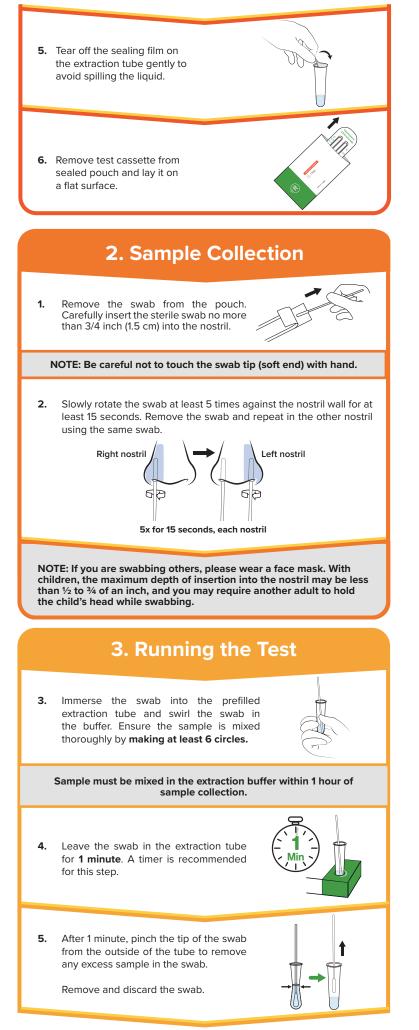
Rapid Response[™]

Influenza AB + COVID-19 Antigen Detection Test

At Home Test

- Do not open the test contents until ready for use. If the test cassette is open for an hour or longer, invalid test results may occur.
- Allow the test device and reagents to come to room temperature [15-30°C(59-86°F)] prior to testing.





3. Running the Test \Box **V**õ 6. Hold the tube upright and insert the extraction tube tip into the tube opening. Ensure a tight fit to prevent leaking. (8x() 7. Invert the extraction tube and squeeze 8 drops of solution 8 drops of test sample into the sample in sample well well. Then discard the tube. Sample must be applied to the test cassette within one hour of completing step 3. 8. Start timer. Read results at 15 minutes. Do not interpret results before 15 minutes or after 20 minutes, as this may result in false or invalid results. **Results Interpretation** COVID-19/Flu A& B Control line = C C = Control line Flu B line = Flu B COVID = COVID-19 line Flu A line = Flu A 84 Ó Look for lines next to 'C' (Control), 'Flu B', 'Flu A' and 'COVID'. . Look closely! Any faint line is still a line. • . For help in understanding your results, please refer to Frequently Asked Questions at the beginning of this Result Interpretation section. **Invalid Test Result** Missing 'C' line on ONE or BOTH strips. Check to see if a line is visible at the control line 'C' on both strips. If you do not see any C line, or only see one C line, DO NOT CONTINUE reading the results. It means your test is invalid. Repeat the test with a new sample and new test kit materials NOTE: The 3 images displayed are examples only; additional invalid outcomes are possible.

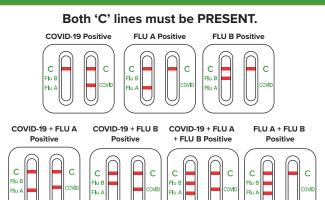
Both 'C' lines only.



If you do not see a line at 'COVID', 'Flu A' or 'Flu B' It means you may not have COVID-19, Flu A or Flu B virus.

If you still have COVID-19, Flu A or Flu B symptoms, you should seek follow up care with your healthcare provider.

Positive Test Result



If you see a line at any one, or multiple, of the 'COVID', 'Flu A' or 'Flu B' areas, it means that your test result is positive and the virus annotated next to the positive line was detected in your sample.

Consult your healthcare provider to discuss your positive test result. Self-isolate at home per CDC recommendations to stop spreading virus to others.

Additional Information: Reading Results

IMPORTANT: Do not use the test as the only guide to manage your illness. Consult your healthcare provider if your symptoms persist or become more severe. Individuals should provide all results obtained with this product to their healthcare provider.



Scan QR code for more information on reading results. www.btnx.com/Product/FLUAB-COVID-Antigen-Detection-Test

A paper version of the labeling can be obtained free of charge by contacting BTNX Inc. Customer Service at **+1-888-339-9964** or at **support@btnx.com**

BTNX Inc. Tel: +1-888-339-9964 Fax: +1-905-944-0406 Email: support@btnx.com www.btnx.com Monday-Friday 9:00AM-5:30PM EST



Document Number: INS001_COF-19CGHU(11-2024)